

Painel LOGÍSTICO

Exportações de Café





Logística e Exportação na Volcafé

Volcafe Brazil

Volcafe – FOUNDED 1851

has over 170 years of history in the coffee trade bearing testament to our strong values, our reliability, and the trust our clients place in us.

Company founded: Salomon and Johann Georg Volkart found Volkart Brothers with offices in Winterthur, Switzerland and Bombay, India



Volcafe Brazil - FOUNDED 1955

GROWING REGIONS:

- Minas Gerais (south Minas / Cerrado / Zona da Mata),
- Espirito Santo (north and south),
- São Paulo (mogiana),
- Bahia mid/west.



Where is Volcafe in the Supply chain?



Source

We pride ourselves on our quality and range, buying from farmers across our origin network.

Volcafe Way agronomists train producers in sustainable farming techniques for longterm prosperity and security.



Process

Pulping, fermentation, drying, milling, sorting and packing, HSE, quality control and cupping.



Trade

Supply and demand research. Price risk a management via derivatives.



Ship

Container shipping and logistics.



Import

Quality labs and cupping. Local storage and distribution.



Just-in-time distribution

We deliver green coffee in bulk to large roasters or small batches to microroasters.

Roasters prepare the beans for consumption at home or in cafes and restaurants. We supply the beans for 80 billion cups a year!















12 million+

BAGS TRADED EACH YEAR

250+

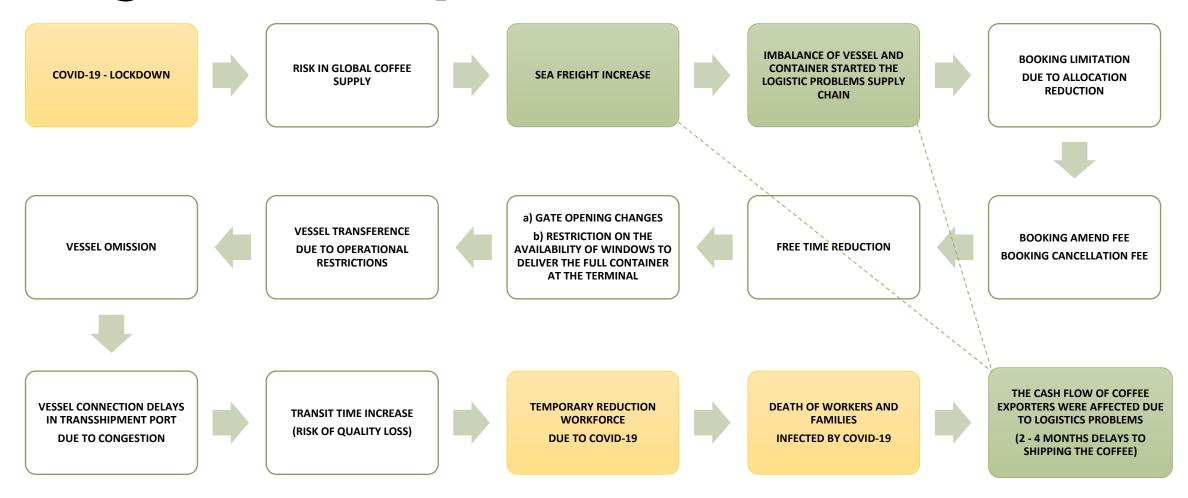
AGRONOMISTS ON THE GROUND

We provide the beans for 80,000,000,000 CUPS OF COFFEE EACH YEAR





Logistics Impacts



Mitigate the Logistics Impacts

- ✓ Request the booking reservation (based on the opening of vessel) example: at night, weekend, etc.
- ✓ No safety margin to proceed with loading process (collect the empty container / load the coffee / deliver the container at port
- ✓ Repair the container

✓ Break Bulk Shipments

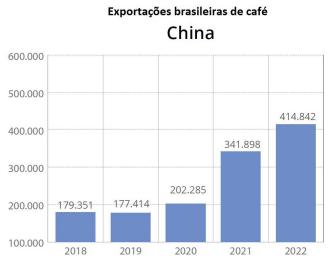


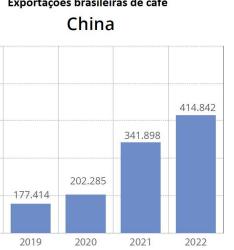
Source: Unuslog / Commodity Supplies



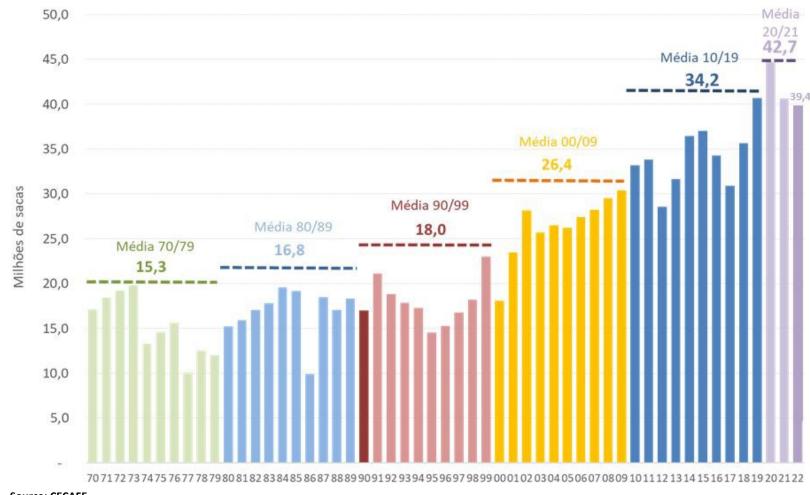
Future Perspective for the Coffee Sector

- ✓ Coffee Productivity Scale up in the last 5 decades
- ✓ Brazil contributes with 36% of world coffee production
- ✓ Coffee Brazilian export for China raised 39% between 2021/2022









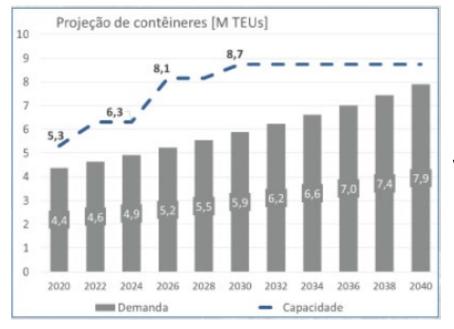
Source: CECAFE

Infrastructure and Technology

- ✓ Increase in container handling capacity at Santos Port
- ✓ Deepening of the draft of the port of Santos (entrance of larger ships)



✓ Nominal capacity:5.3 million TEUs/year



✓ Effectiveness of STS 10, will increase capacity by 9 million TEUs per year

Source: SPA / PMS / COMUS / Eng. MSc. Adilson Luiz Gonçalves

Source: SPA / PMS / COMUS / Eng. MSc. Adilson Luiz Gonçalves



Infrastructure and Technology

✓ Use of the railway to transport the coffee in container

✓ Itutinga-MG x Rio de Janeiro Port (South of Minas)

✓ Jundiai-SP x Santos Port (High Mogiana)





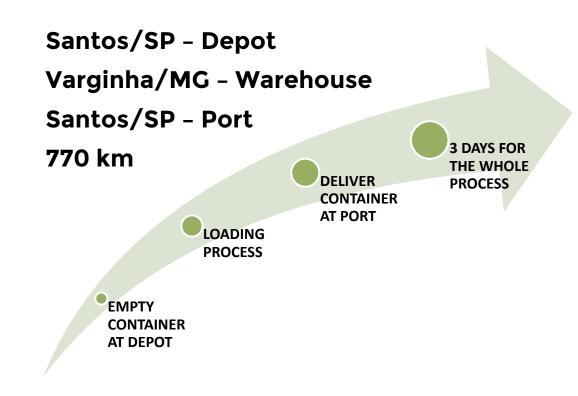
Source: MRS RI

Source: VOLCAFE

Logistic Efficiency



Source: VOLCAFE



Socio-environmental Initiatives

- Carbon footprint reduction
- Climate change mitigation
- Good agricultural practices
- ✓ Regenerative agriculture actions
- Less use of pesticides (MRLs maximum residue levels)
- ✓ Food safety and allergens
- Maturation and continuous improvement of current certs (RAS, Org, 4C, FT)
- ✓ Private sustainability schemes
- ✓ Pests & diseases alternative control (bioinputs, cultural) control, physical operations)
- ✓ Gender equality, diversity and no discrimination
- ✓ Farming as a business, living income and family succession
- ✓ Right to childhood and access to education





































Source: www.un.org

Socio-environmental Initiatives



Quais são as ações fomentadas pelo consórcio?

- Restauração da vegetação nativa
- ✓ Capacitação e assistência técnica de produtores rurais
- ✓ Captação de recursos financeiros
- Monitoramento da qualidade da água dos rios

Source: CERRADO DAS ÁGUAS

Resultados do esforço em conjunto

500



Hectares implementados (agricultura Climaticamente inteliaente)

150ha



Área em processo de restauração.

48,000



plantadas.

367.334



Potencial de sequestro em T.



Árvores

12

de restauração.

130ha



Apoiadores da Plataforma Colaborativa.

MEMBROS DA PLATAFORMA























Source: CERRADO DAS ÁGUAS

Thank you

Contato: Hamilton Sá

Email: hsa@volcafe.com.br

Tel: 13 – 98111-6903



